HORSEPOWER

Gross: 199 kW 266 HP @ 1900 rpm

Net: 197 kW 264 HP @ 1900 rpm

OPERATING WEIGHT

D85EX-15R: 28060 kg 61,862 lb

D85PX-15R: 27550 kg 60,740 lb





KOMATSU®

D85EX-15R

D85PX-15R

Photo may include optional equipment.

WALK-AROUND

Komatsu-integrated design for the best value, reliability, and versatility. Hydraulics, power train, frame, and all other major components are engineered by Komatsu. You get a machine whose components are designed to work together for higher production, greater reliability, and more versatility.

SAA6D125E-5 turbocharged after-cooled diesel engine provides an output of **197 kW** 264 HP with excellent productivity. This engine is EPA Tier 2 and EU Stage 2 emissions equivalent. See page 6.

Hydraulic drive radiator cooling fan controlled automatically, reduces fuel consumption and operating noise levels.
See page 6.

Preventative maintenance

- Centralized service station
- Enclosed hydraulic piping
- Modular power train design See page 8.

Simple hull frame

and monocoque track frame with pivot shaft for greater reliability. See page 8.

Large blade capacities:

D85EX:

5.2 m³ 6.8 yd³ (Straight tilt dozer) **7.0 m**³ 9.2 yd³ (Semi-U tilt dozer) D85PX:

5.9 m³ 7.7 yd³ (Straight tilt dozer) See page 6.



The track link life is greatly improved through increased bushing diameter and link height in addition to lubricated track. See page 8.

Low-drive, long-track, undercarriage ensures outstanding grading ability and stability. See page 6.

New hexagonal designed cab includes:

- Spacious interior
- Comfortable ride with new cab damper
- Excellent visibility
- High capacity air conditioning system (optional)
- Palm Command Control System (PCCS) lever
- Pressurized cab (optional)
- Adjustable armrests

HORSEPOWER

Gross: 199 kW 266 HP @ 1900 rpm **Net: 197 kW** 264 HP @ 1900 rpm

OPERATING WEIGHT

D85EX-15R **28060 kg** 61,862 lb D85PX-15R **27550 kg** 60,740 lb

BLADE CAPACITY

Semi-U Tilt Dozer: D85EX-15R: **7.0 m³** 9.2 yd³

Straight Tilt Dozer: D85EX-15R: **5.2 m**³ 6.8 yd³ D85PX-15R: **5.9 m**³ 7.7 yd³



Filtration

Further enhanced reliability of the machine against fuel contamination thanks to the improvement in fuel filtration. See page 9.

Photo may include optional equipment.

PALM COMMAND CONTROL SYSTEM (PCCS)

Komatsu's new ergonomically designed control system "PCCS" creates an operating environment with "complete operator control."

Human-machine interface

Palm command electronic controlled travel control joystick

Palm command travel joystick provides the operator with a relaxed posture and superb fine control without operator fatigue. Transmission gear shifting is simplified with thumb push buttons.



Full-adjustable suspension seat and travel control console

The travel control console has adjustment fore and aft, and height.

For improved rear visibility during reverse operations, the operator can adjust seat 15° to the right. (opt)

Palm command PPC controlled blade control joystick

Blade control joystick uses the Proportional Pressure Control (PPC) valve and joystick is similar to the travel control joystick. PPC control combined

with the highly reliable Komatsu hydraulic system enables superb fine control.

control joystick

Blade and ripper

Fuel control dial

Engine revolution is controlled by electric signal, providing ease of operation, eliminating maintenance of linkage and joints.


Height adjustable armrest

Armrest is height adjustable without any tools, providing the operator with firm arm support in an ideal armrest.

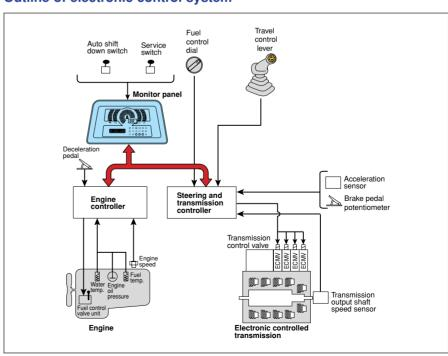
Facing front



When turned 15° (opt)



Outline of electronic control system



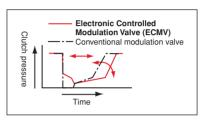
Power train electronic control system

Smooth and soft operation

D85EX/PX utilizes a newly designed power train electronic control system. The controller registers the amount of operator control (movements of lever and operation of switches) along with machine condition signals from each sensor, to calculate accurately the control of the transmission for optimal machine operation. The ease of operation and productivity of the new D85EX/PX is greatly improved through these new features.

Electronic Controlled Modulation Valve (ECMV) controlled transmission

Controller automatically adjusts each clutch engagement depending on travel conditions such as gear speed, revolution and shifting pattern. This provides smooth shockless clutch engagement, improved component reliability, improved component life and operator ride comfort.



Hydrostatic Steering System—smooth, powerful turning

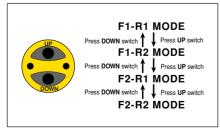
The Hydrostatic Steering System (HSS) is powered by an independent hydraulic pump with engine power transmitted to both tracks without power interruption on the inside track. When the machine turns, the outside track moves faster and the inside slower, for smooth, powerful turns. Counter-rotation is available for minimum turning radius providing excellent maneuverability. Shock-free steering reduces machine vibration and minimizes operator fatigue.

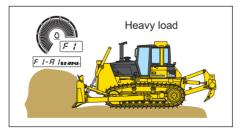
Steering planetary gear units
Hydraulic motor

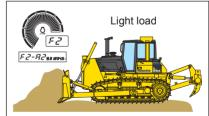
- Turning while dozing— the machine turns by driving the left and right tracks under power at different speeds allowing the machine to travel at the same speed as in straight dozing.
- Side cutting— when side-loading the blade, straight travel can be maintained utilizing HSS.
- On downhill slopes— the machine doesn't require countersteering. The joystick provides the same steering response on downhill slopes as on flat ground.
- Grading— can be done efficiently without damaging the ground, because the inside track is not locked during turning.

Preset travel speed function

Preset travel speed selection function is provided as standard equipment. The preset switch enables the operator to select a combination of forward/reverse gear shifts, from 4 patterns; F1-R1, F1-R2, F2-R1 and F2-R2, by using UP/DOWN shift switch, and once the shift pattern is selected, operator can control the machine concentrating his attention on directional control only. Once F2-R2 pattern is selected, for example, 2nd gear is automatically selected when travel control joystick is moved into forward/reverse. This function reduces gear shifting frequency during machine operation and is especially helpful when used in combination with Auto-Downshift Function.

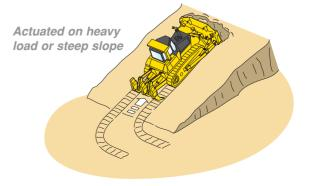







Auto downshift function

Controller monitors engine speed, travel gear and travel speed. When load is applied and machine travel speed is reduced, the controller automatically downshifts to optimize gear speed to provide high fuel efficiency. This function provides comfortable operation and high productivity without manual downshifting. (This function can be deactivated with cancel switch.)



PRODUCTIVITY FEATURES



Engine

The Komatsu SAA6D125E-5 engine delivers **197 kW** 264 HP at 1900 rpm. The fuel-efficient Komatsu engine, together with the heavy machine weight, make the D85EX/PX superior crawler dozers in both ripping and dozing operations. This engine is EPA Tier 2 and EU Stage 2 emissions equivalent, and features direct fuel injection, turbocharger, and air-to-air aftercooler to maximize fuel efficiency. To minimize noise and vibration, the engine is mounted to the main frame with rubber cushions.

Hydraulic drive radiator cooling fan

Fan rotation is automatically controlled depending on coolant and hydraulic oil temperature, saving fuel consumption and providing great productivity with a quiet operating environment.

Undercarriage

Low drive and long track undercarriage

Komatsu's design is extraordinarily tough and offers excellent grading ability and stability. Large-diameter bushings, increased track link heights, and improved oilseals help to increase undercarriage durability.

Improvements

Numerous improvements to increase undercarriage reliability and durability have been incorporated. Serviceability has also been improved with the addition of remote greasing of the equalizer bar center pin.



Work equipment

Large blade

Capacities of **5.2** m³ 6.8 yd³ (Straight tilt dozer for D85EX), **5.9** m³ 7.7 yd³ (D85PX), **7.0**m³ 9.2 yd³ (Semi-U tilt dozer for D85EX) yield outstanding production. High-tensile-strength steel has been incorporated into the front and sides of the blade for increased durability.

Rippers (EX)

- The multi-shank ripper features a long sprocket center-toripper point distance, making ripping operation easy and effective while maintaining high penetration force.
- The multi-shank ripper is a parallelogram type ideal for ripping in tough material. The ripping depth is adjustable in two stages.



WORKING ENVIRONMENT

Operator comfort

Operator comfort is essential for productive work. The D85EX/PX provides a quiet, comfortable environment where the operator can concentrate on the work at hand.



Hexagonal pressurized cab

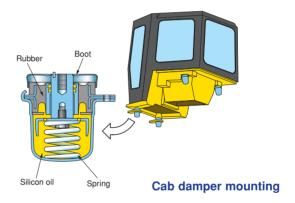
- The cab's new hexagonal design and large tinted glass windows provide excellent front, side and rear visibility.
- Air filters and a higher internal air pressure combine to prevent dust from entering the cab.



Photo may include optional equipment.

Comfortable ride with new cab damper mounting

D85EX/PX's cab mount uses a new cab damper which provides excellent shock and vibration absorbtion capacity with its long stroke. Cab damper mounts soften shocks and vibration while traveling over adverse conditions, which conventional mounting system are unable to absorb. The cab damper spring isolates the cab from machine chassis, suppressing vibration and providing a quiet, comfortable operating environment.



New suspension seat

D85EX/PX uses a new suspension seat. Fore and aft sliding rails and suspension spring increase strength and rigidity. The new seat provides excellent support, improving

riding comfort. Fore and aft seat travel can be adjusted to accommodate different operator sizes.



EASY MAINTENANCE

Preventative maintenance

Preventative maintenance is the only way to ensure long service life from your equipment. That's why Komatsu designed the D85EX/PX with conveniently located maintenance points to make necessary inspections and maintenance quick and easy.

Centralized service station

To assure convenient maintenance, the transmission and HSS oil filters, power train oil level gauges and hydraulic tank are arranged in the right side of the machine.



Monitor with self-diagnostic function

With the starting switch turned ON, the monitor displays check-before-starting and caution items appear on the lower right part of the panel. If the monitor finds abnormalities, corresponding warning lamp blinks and warning buzzer sounds. The monitor displays engine rpm and forward/reverse gear speed on the upper part of the monitor during operation. If abnormalities occur during operation, user code appears on display. When a critical user code is displayed, the caution lamp blinks and a warning buzzer sounds to prevent the development of serious problems.

Easy cleaning with hydraulic drive radiator fan

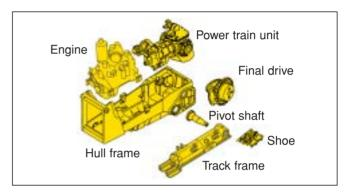
The radiator core and the core on the front side of the oil cooler can be easily cleaned by running the hydraulic engine fan in reverse. Accordingly, the cleaning intervals of those cores can be increased.

Enclosed hydraulic piping

Hydraulic piping for the blade tilt cylinder is completely housed in the push arm, ensuring damage protection from materials.

Modular power train design

Power train components are sealed in a modular design that allows the components to be dismounted and mounted without oil spillage.



Reliable simple structure

Simple hull structure main frame design increases durability and reduces stress concentration at critical areas. The track frame has a large cross section and utilizes pivot shaft mounting for greater reliability.

Maintenance free disc brakes

Wet disc brakes require less maintenance.

Gull-wing engine side covers

The opening area is further enlarged when gull-wing engine side covers are opened, facilitating engine maintenance and filter replacement. Side covers have been changed to a thick one-piece structure with



a bolt-on catch to improve durability.

Heavy-duty track link

The track link life is greatly improved through increased bushing diameter and link height in addition to lubricated track.

RELIABILITY FEATURES

Filtration

Engine

This machine is equipped a new high efficient main fuel filter of $2\mu m$ and water separator protect the engine against dirt and water in the fuel.



The fuel tank is equipped with a highfiltration breather with pressure valve to prevent dust from entering.



Hydraulic

The hydraulic tank is equipped with a highfiltration breather with pressure valve to help prevent dust from entering.





SPECIFICATIONS



ENGINE

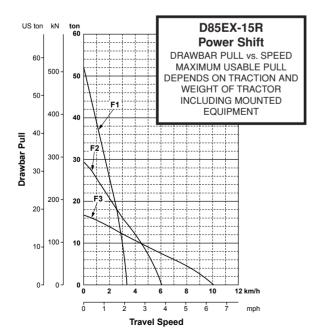
Type4-Aspiration4-	Komatsu SAA6D125E-5 cycle, water-cooled, direct injection Turbocharged, air-to-air aftercooled
	. 125 mm x 150 mm 4.92" x 5.91"
Piston displacement	11.04 ltr 674 in ³
Governor	All-speed, electronic
Horsepower	
SAE J1995	Gross 199kW 266HP
ISO 9249 / SAE J1349*	Net 197kW 264HP
Rated rpm	1900rpm
Fan drive type	Hydraulic
Lubrication system	
Method	Gear pump, force lubrication
Filter	Full-flow
*Net horsepower at the maximum sp	peed of
radiator cooling fan	179 kW 240HP
EPA Tier 2 and EU Stage 2 emissions	equivalent.



TORQFLOW TRANSMISSION

Komatsu TORQFLOW transmission consists of a water-cooled, 3-element, 1-stage, 1-phase, torque converter and a planetary gear, multiple-disc clutch transmission which is hydraulically actuated and force-lubricated for optimum heat dissipation. Gearshift lock lever and neutral safety switch prevent accidental starts.

Travel speed	Forv	vard	Reverse		
	D85EX-15R D85PX-15R		D85EX-15R	D85PX-15R	
1st	3.3 km/h 2.1 mph	3.3 km/h 2.1 mph	4.4 km/h 2.7 mph	4.4 km/h 2.7 mph	
2nd	6.1 km/h 3.8 mph	6.0 km/h 3.7 mph	8.0 km/h 5.0 mph	7.9 km/h 4.9 mph	
3rd	10.1 km/h 6.3 mph	10.0 km/h 6.2 mph	13.0 km/h 8.1 mph	12.7 km/h 7.9 mph	





Double-reduction final drive of spur and planetary gear sets to increase tractive effort and reduce gear tooth stresses for long final drive life. Segmented sprocket rims are bolt-on for easy replacement.



STEERING SYSTEM

PCCS lever controls for all directional movements. Pushing the PCCS lever forward results in forward machine travel, while pulling it rearward reverses the machine. Simply tilt the PCCS lever to left to make a left turn. Tilt it to the right for a right turn.

Hydrostatic Steering System (HSS) is powered by steering planetary units and an independent hydraulic pump and motor. Counterrotation turns are also available. Wet, multiple-disc, pedal-controlled service brakes are spring-actuated and hydraulically released. Gear shift lock lever also applies parking brake.



UNDERCARRIAGE

Suspension	Oscillating equalizer bar and pivot shaft
Track roller frame	Monocoque, large section,
	durable construction
Rollers and idlers	Lubricated track rollers

Track shoes

Lubricated tracks. Unique seals prevent entry of foreign abrasive material into pin to bushing clearances to provide extended service life. Track tension is easily adjusted with grease gun.

	D85EX-15R	D85PX-15R
Number of track rollers (each side)	7	8
Type of shoes (standard)	Single grouser	Single grouser
Number of shoes (each side)	41	45
Grouser height	72 mm 2.8"	72 mm 2.8"
Shoe width (standard)	560 mm 22"	910 mm 36"
Ground contact area	34160 cm ²	63340 cm ²
	5295 in ²	9,820 in ²
Ground pressure	73.6 kPa	43.1 kPa
(with dozer, cab and ROPS)	0.75 kg/cm ²	0.44 kg/cm ²
	10.7 psi	6.3 psi
Track gauge	2000 mm 6'7"	2250 mm 7'5"
Length of track on ground	3050 mm 10'	3480 mm 11'5"

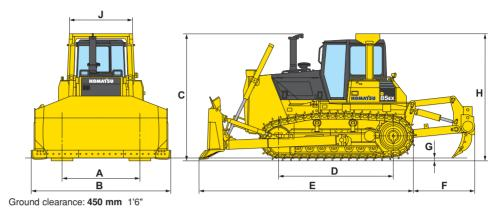


COOLANT AND LUBRICANT CAPACITY (REFILL)

Fuel tank	129 U.S. gal
Coolant 58 ltr	15.3 U.S. gal
Engine	10.0 U.S. gal
Torque converter, transmission,	
bevel gear, and steering system 60 ltr	15.9 U.S. gal
Final drive (each side)	6.9 U.S. gal

DIMENSIONS

	D85EX-	15R	D85PX-15R		
Α	2000 mm	6'7"	2250 mm 7'5"		
В	3635 mm	11'11"	4365 mm 14'4"		
С	3330 mm	10'11"	3330 mm 10'11"		
D	3050 mm	10'	3480 mm 11'5"		
Е	5795 mm	19'	6065 mm 19'11"		
F	1490 mm	4'11"	_		
G	72 mm	2.8"	72 mm 2.8"		
Н	3324 mm	10'11"	3324 mm 10'11"		



Dimensions with semi-U tilt dozer and multi-shank ripper (D85EX)



OPERATING WEIGHT

Tractor weight:

Including rated capacity of lubricant, coolant, full fuel tank, operator, and standard equipment.

 Operating weight

Including Semi-U tilt dozer (EX) or straight tilt dozer (PX), multishank ripper (EX), steel cab, ROPS, operator, standard equipment, rated capacity of lubricant, coolant, and full fuel tank.



HYDRAULIC SYSTEM

Closed-center load sensing system (CLSS) designed for precise and responsive control, and for efficient simultaneous operation.

Hydraulic control units:

All spool valves externally mounted beside the hydraulic tank. Plunger type hydraulic pump with capacity (discharge flow) of **195** ltr/min 51.5 U.S. gal/min at rated engine rpm.

Spool control valves for tilt dozer

Additional control valve required for multi-shank ripper (EX)

Hydraulic cylinders Double-acting, piston

	Number of cylinders	Bore
Blade lift	2	100 mm 3.9"
Blade tilt	1	150 mm 5.9"
Ripper lift	2	130 mm 5.1"

Hydraulic oil capacity (refill):

Ripper equipment (additional volume):



DOZER EQUIPMENT

Blade capacities are based on the SAE recommended practice J1265.

	Overall Blade length with dozer	DI. I	Maximum Maximum	Maximum	Maximum	Weight		01	
			Blade length x height	lift above ground	drop below ground	tilt adjustment	Dozer equipment	Hydraulic oil	Ground pressure*
D85EX-15R	5640 mm	5.2 m³	3715 mm x 1436 mm	1210 mm	540 mm	750 mm	3305 kg	24 kg	72.6 kPa 0.74 kg/cm ²
Straight tilt dozer	18'6"	6.8 yd³	12'2" x 4'9"	4'	1'9"	2'6"	7,290 lb	53 lb	10.5 psi
D85EX-15R	5795 mm	7.0 m³	3635 mm x 1580 mm	1210 mm	540 mm	735 mm	3575 kg	24 kg	73.6 kPa 0.75 kg/cm ²
Semi-U tilt dozer	19'	9.2 yd³	11'11" x 5'2"	4'	1'9"	2'5"	7,890 lb	53 lb	10.7 psi
D85PX-15R	6065 mm	5.9 m³	4365 mm x 1370 mm	1230 mm	570 mm	500 mm	3343 kg	23 kg	43.1 kPa 0.44 kg/cm ² 6.3 psi
Straight tilt dozer	19'11"	7.7 yd³	14'4" x 4'6"	4'	1'10"	1'8"	7,370 lb	51 lb	
D85EX-15R Mechanical angle power tilt dozer	6035 mm 19'10"	4.0 m³ 5.2 yd³	4515 mm x 1130 mm 14'10" x 3'8"	1173 mm 3'10"	760 mm 2'6"	520 mm 1'8"	3730 kg 8,220 lb	24 kg 53 lb	73.6 kPa 0.75 kg/cm ² 10.7 psi

^{*} Ground pressure shows tractor, cab, ROPS canopy operator, standard equipment and applicable blade.



- Alternator 50 ampere/24V
- Back up alarm
- Batteries 140 Ah/2 x 12V
- Decelerator pedal
- Dry-type air cleaner with dust evacuator and dust indicator
- Engine hood
- Final drive case wear guard
- Front pull hook
- Hinged front mask, perforated
- Hydraulic drive radiator cooling fan
- Hydraulic track adjusters

- Hydrostatic steering system (HSS)
- Lighting system (including two front and rear lights)
- Muffler with rain cap
- Palm lever steering control
- Perforated side covers
- Radiator reserve tank
- Rear cover
- Segmented sprockets
- Shoes:

560 mm 22" single-grouser (EX) **910mm** 36" single-grouser (PX)

- Starting motor 7.5 kW/24 V
- Suspension seat and reclining
- TORQFLOW transmission
- Track frames
- Track roller guards, full length (EX), center and end section (PX)
- Warning horn
- Water separator

ROPS canopy (without cab):*

*Meets ISO 3471 and SAE J/ISO 3471 ROPS standards, as well as ISO 3449 FOPS standard.



- Air conditioner
- Alternator 75 ampere/24 V
- AM-FM radio with cassette
- Batteries 200 Ah/2 x 12V
- Fire extinguisher
- First-aid kit
- Heater and defroster
- Light for ripper point
- Lunch box
- Mirror, rearview

- Panel cover
- Seat belt
- Shoes:

610 mm 24" Single grouser shoe (EX) 660 mm 26" Single grouser shoes (EX) 910 mm 36" Swamp shoes (PX)

- Starting motor 11 kW/24V
- Sun visor
- Suspension seat, turn, fabric material
- Thermos

- Tool kit
- Vandalism protection kit

Steel cab:*

 Weight.
 410 kg 910 lb

 Dimensions:
 Length
 1758 mm 5'9"

 Width
 1323 mm 4'4"

 Height from compartment floor to ceiling
 1592 mm 5'3"

 *Meets ISO 3449 FOPS standard.

Multi-shank ripper (EX):

Hydraulically controlled parallelogram ripper with three shanks.

Weight (including hydraulic

https://home.komatsu/en/

Printed in Japan 201711 IP.AD



^{*}Meets ISO 3471 and SAE J/ISO 3471 ROPS standards.